

Presentation of results for the I quarter of 2021 May 31, 2021

FEERUM after the first quarter of 2021

- ✓ The good liquidity situation of the Company after the first quarter of 2021 confirms its significant development potential.
- ✓ Using the pandemic time to build FEERUM's competitive advantages, improve the offer and search for new expansion paths, in line with the chosen strategy.
- ✓ Significant development potential: As at the date of approval of the report for publication, the contracted orders for the Group's products for the period 2021/2022 amount to approximately 92,64 million PLN and include 37 contracts, while the potential customer portfolio includes 284,3 million PLN, of which the potential of customers waiting for funding EU funds and those with a building permit is at the level of approximately 54,7 million PLN.
- ✓ The fourth contract for Epicentr K LLC, worth 18,3 million EUR, is implemented on schedule. As a result of good cooperation with a Ukrainian contractor, we see an increase in interest in FEERUM products in this country.
- ✓ A growing portfolio of orders from the Lithuanian market the implementation of investments, similarly to Poland, is connected with EU subsidies.

Sales revenues (thous. PLN)



year 2020

118 299

sales revenues

l quarter 2020

35 905

sales revenues

l quarter 2021

19 967

sales revenues

Source: Consolidated quarterly report for the period from January 1, 2021 to March 31, 2021

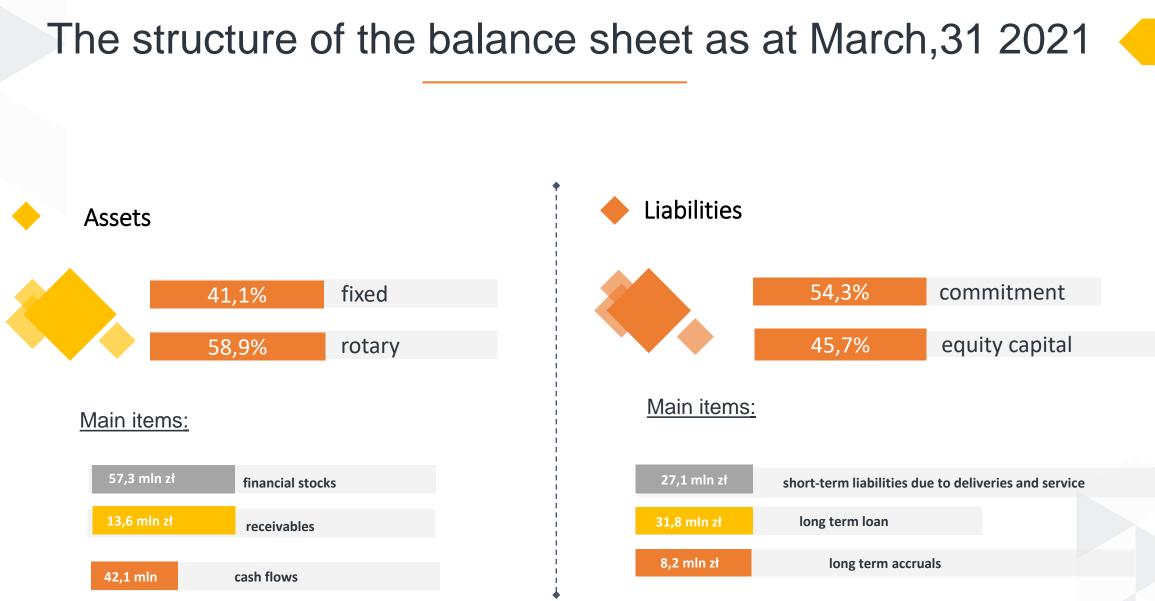
The Group's revenues in cross-section of geographical areas

| Country | 01.01 - 31.03.2020 | 01.01 - 31.03.2021 | 01.01 – 31.12.2020 |
|-----------------|-----------------------|-----------------------|-----------------------|
| Poland | 9 498 | 5 124 | 41 370 |
| Export | 10 468 | 30 782 | 76 930 |
| Ukraine | 8 973 | 29 668 | 88 413 |
| Tanzania | - | 492 | (13 527) |
| Lithuania | 1 269 | 607 | 1 966 |
| Other countries | 226 | 15 | 78 |
| Total | 19 967 | 35 905 | 118 299 |

Financial results for the I quarter of 2021

| thous. PLN | l quarter 2021 | l quarter 2020 | year 2020 |
|--|----------------|----------------|--------------|
| Sales revenues | 19 967 | 35 905 | 118 299 |
| Gross profit (loss) on sales | 4 053 | 5 828 | 13 040 |
| Gross margin on sales | 20,3% | 16,2% | 11% |
| EBITDA | 3 437 | 5 665 | 2 939 |
| Profitability EBITDA | 17,2% | 15,8% | 2,5% |
| Profit from operating activities (EBIT) | 1 628 | 3 254 | -6 503 |
| Profitability on operating activity | 8,2% | 9,1% | -5,5% |
| Gross profit | 1 964 | 4 182 | -6 363 |
| Gross profit margin | 9,8% | 11,6% | -5,4% |
| Net profit | 1 525 | 4 182 | -7 447 |
| Return on net sales | 7,6% | 11,6% | -6,3% |





Balance sheet total: 199,9 mln PLN

Contracts In Poland and abroad

Timely performance of contracts in Poland


During the pandemic, Polish investors gained individual and direct influence on the selection of the contractor. In the first quarter of 2021, we realized domestic sales of nearly 9,5 million PLN, which means an increase of over 33%.

The change in the contractor selection procedure on the external ARMA portal had a major impact on the above increase.

Targoszyn facility – capacity 21 000 m³

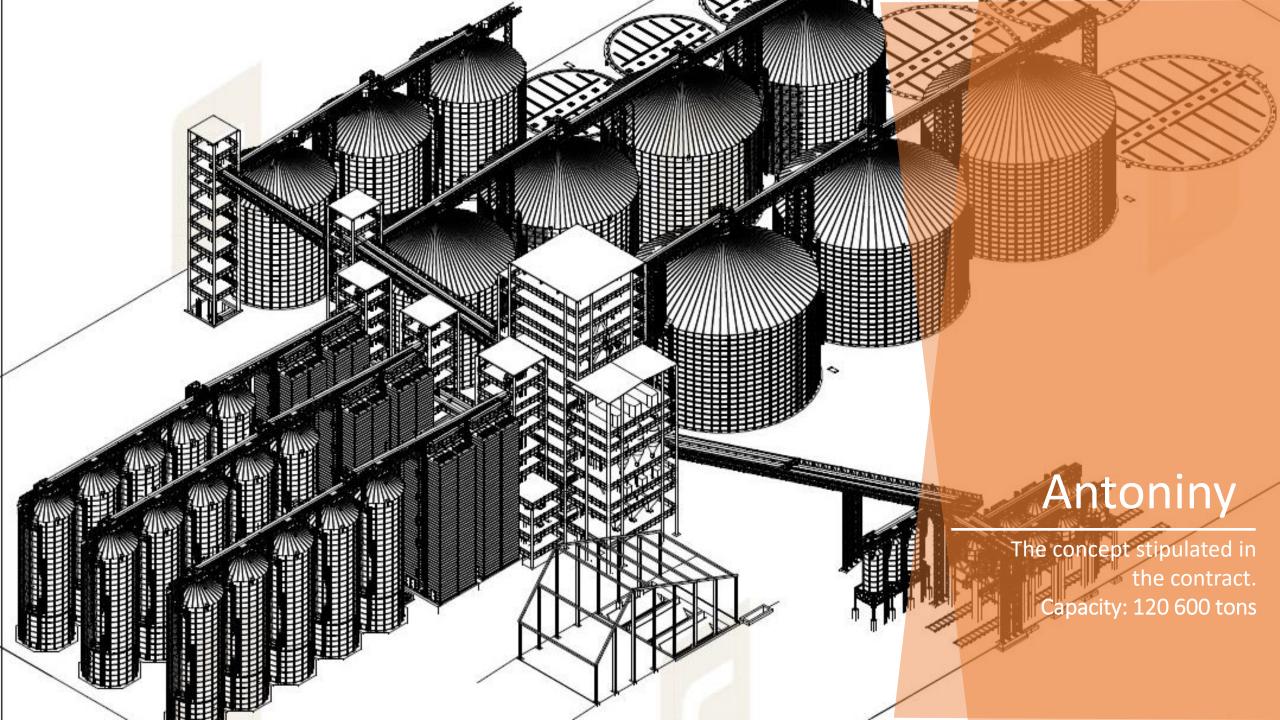
Renr

Contracts FEERUM – Epicentr Agro



Antoniny facility

The shipment of devices is carried out in accordance with the schedule set in the contract. The equipment is being assembled at the construction site.



FEERUM S.A.

6 Okrzei Street 59-225 Chojnów Poland

+48 76 81 96 738 +48 76 81 88 485 sekretariat@feerum.pl

www.feerum.pl

rerum

Reservation

This study has been prepared solely for information purposes. It does not constitute advertising or offering securities in public trading. The study uses information sources that FEERUM S.A. considers it credible and accurate, but there is no guarantee that it is comprehensive and fully reflects the facts. The study may contain statements regarding the future, which constitute investment risk or a source of uncertainty and may significantly differ from the actual results. FEERUM S.A. is not responsible for the effects of decisions taken on the basis of this study. Responsibility rests solely with those who use the study.

13

